Nakridletia ord.n.

- enigmatic insect parasites support sociality and endothermy of pterosaurs

Peter Vršanský^{1,2,3}, Dong Ren^{1*} and Chungkun Shih¹

¹ College of Life Science, Capital Normal University, 105 Xisanhuanbeilu, Haidian District, Beijing, 100037, P. R. China rendong@mail.cnu.edu.cn

² Geological Institute, Slovak Academy of Sciences, Dúbravska cesta 9, P.O. BOX 106, 840 05 Bratislava, Slovakia geolvrsa@savba.sk

³ Paleontological Institute, Russian Academy of Sciences, Profsoyuznaya 123, 11 78 68 Moscow, Russia lab@palaeoentomolog.ru

* Author for correspondence

Orders are gross formal ranks of insects. All ~350.000 named species of beetles belong to the single order Coleoptera; moths, skippers and butterflies form the order Lepidoptera. All solitary, social and parasitic wasps, with bees and ants are housed within Hymenoptera. Altogether, insects are placed within 42 orders (Rasnitsyn & Quicke 2002), of which 31 are living (Klass et al. 2002). Parasitic fleas and lice (Siphonaptera, Phthiraptera), predatory ice-crawlers and gladiators (Grylloblattodea, Mantophasmatodea) are all wingless as well as about 5% of insect species (Whiting et al. 2003).

Parasitism and/or wingless require a general morphological reorganisation and thus the absence of insect orders parasitising extinct sauria was surprising. Now we designate a new insect order, Nakridletia, for excelently preserved *Strashila incredibilis* Rasnitsyn, 1992 (Strashilidae), *Parazila saurica* Vršanský et Ren, gen. et sp.n. and *Vosila sinensis* Vršanský et Ren, gen. et sp.n. (Vosilidae) - giant pterosaur parasites from the Upper Jurassic of Siberia (Rasnitsyn 1992) and the Middle Jurassic of China (Ren et al. 2002, Rasnitsyn & Zhang 2004, Chen et al. 2004, Liu et al 2004, Gao & Ren 2006) respectively. The latter also represents the oldest direct evidence for ectoparasitism.

Pediculid lice-like adaptations, characteristic for infestation of stenothermous, restricted to endotherm social hominoids (Ferris 1951), indicate endothermy and perhaps also the sociality of pterosaurs.

Key words: fossil insects, new order, ectoparasites, pterosaur parasites, Jurassic, Mecopteroidea

Introduction

A major portion of the diverse range of insects, as well as herbivores, parasitoids or vertebrate ectoparasites, have parasitic feeding strategies (Sukhdeo and Bansemir 1996, Labandeira 2002). Insect ectoparasites in particular are associated with harming the host, despite the fact that host-parasite relations are often phylogenetically significant and positive to both of them, with entire ecosystems often regulated by parasites. No flea species (Siphonaptera), parasitic helminth (Platyhelminthes), parasitic nematode (Nematoda), mite, or tick (Acari) with the exception of only one of the 5.000 extant louse species (Phthiraptera) is listed as threatened by the IUCN, despite impassioned pleas for parasite conservation beginning more than a decade ago (Whiteman & Parker 2005) (endangered status was proposed for the louse parasitising the endangered iberian lynx, *Lynx pardinus* (Perez & Palma 2001)).

In addition to the close relationship with most of animal species, insect ectoparasites are found to significantly influence human history, with louse identified from mummies (Ewing 1924, Horne 1979, El Najjar et Mulinksi 1983, Rick et al. 2002), prehistoric coprolites (Fry 1977, Reinhard & Largent 1989), historic deposits (Kenward 1999) and storerooms (Mumcuoglu et al. 2003), as well as pre-pottery sites (Zias & Mumcuoglu 1991). They were reported to have significantly

influenced war (Peacock 1916), can change behaviour and cause psychical trauma or neurosis (Held & Bernstein 1989; Boll-Klatt, Beurich & Schmeling-Kludas 2003).

The harm, often associated with infections and multiple infestations, is also known in humans (e.g., Sasaki et al. 2006). Louse-borne infectious diseases affected nearly one-third of Napoleon's soldiers returning from Russia (buried in Vilnius), which might have been a major factor in the French retreat from Russia (Raoult et al. 2006). Other transferred vectors include those of *Rickettsia prowazekii*, the aetiological agent of louse-borne epidemic typhus (LBET)(Robinson et al. 2003) or Trench fever (*Bartonella quintana*) (Sasaki et al. 2006). Plague killed one third of the European population in the 14th century.

Bee-eaters are infested by three species of chewing lice (*Meropoecus meropis, Meromenopon meropis* and *Brueelia apiastri*) of which *M. meropis* infests 94% of all adults (Darolova et al. 1998).

There are thirty five distinct lineages, with multiple *Acinetobacter* and *Staphylococcus* species, represented by eight widely divergent groups of Bacteria, associated with ectoparasitic chewing lice of North American pocket gophers (Reed et Hafner 2002).

The harm of lice-related (*Bovicola bovis*) damage is known on cattle (light spot, which is reversed only after 13 weeks (Coles et al. 2003)), and the chewing lice *Damalinia* was reported to cause widespread hairloss syndrome in black-tailed deer of the Pacific northwest in western Oregon and Washington (Bildfell et al. 2004).

Ectoparasites are also common in water mammals such as otters (Kim & Emerson 1974, Kim 1975), or marine seals - after infection with viruses (e.g., alphaviruses), the lice on southern elephant seals (*Mirounga leonina*) remain infected for life - nearly all have neutralizing antibodies against the virus, even no virus-associated pathology (Linn et al. 2001).

Diverse fleas (14 species of 5 families) are common north of the Arctic Circle in Norway (Hastriter et al. 2004).

Fossil insect ectoparasites are scarce because of their potential for preservation.

Systematic palaeoentomology

Class Insecta Linné, 1758 Superorder Papilionidea Laicharting, 1781 (=Mecopteroidea auct.) Order Nakridletia, ord.n.

Proposed type for the case of typification: *Strashila incredibilis* Rasnitsyn, 1992. [Figs. 2,4]

Composition: *Strashila* Rasnitsyn, 1992 (Strashilidae Rasnitsyn, 1992); *Vosila* Vršanský et Ren, gen.n. and *Parazila* Vršanský et Ren, gen.n. (Vosilidae Vršanský et Ren, fam.n.)

Stratigraphic and geographic range: ?Bathonian Middle Jurassic – ?Tithonian Upper Jurassic. Asia.

Differential diagnosis. The present order may be housed within Holometabola based on the structure of terminalia with aedeagus and articulated volsellae with gonostyli. The sucking beak is characteristic for the Mecopteroidea. The dorsoventrally flattened, wingless order Nakridletia differs from all Mecopteroidea (and also from all other ordina) in having gill-like abdominal appendages. Head is large, with large eyes. Meso and metanotum is unique (similar to that of lice) in being extremely short, male terminalia permanently protruded.

General habitus similar to some lice (non-homometabolans), but except for the terminalia, the difference is the long hind leg nipper with processus present apically (dorsal in lice).

Description. Head large with large eyes. Pronotum concealing head, without paranotalia. Meso and metanota almost reduced, wings entirely reduced. Abdominal segment margins apparent at least laterally. Male terminalia protruded. Legs with 5-segmented tarsi, 1st segment with apical spur. Hindlegs extremely enlarged, femur strong, tibia long, strong with apical processus forming nipper with 1st tarsal segment.

Remarks. Rasnitsyn (1992) noticed a beak in *Strashilla* which is undetectable now, as a cause of partial damage to the specimen by application of alcohol.

Laterally distant coxae are uncharacteristic for the Holometabola and Polyneoptera, but characteristic of parasites and/or embryonised (in heteroptera diverge secondarily).

Derivation of name: nakridletia is after *nakridle* (Slavic for on wings). A proposed English vernacular name is *Paraglida* or *paragliders* after paragliding or wing-over flight.

Vosilidae Vršanský et Ren, fam.n.

Type species. *Vosila sinensis* sp.n. Daohugou, Inner Mongolia, China. Middle Jurassic.

Composition. Besides the type species, *Parazila saurica* sp.n. Daohugou, Inner Mongolia, China. Middle Jurassic.

Differential diagnosis. Differs from the Strashilidae in possessing gilllike abdominal appendages and more massive hind femora.

Description. Cuticle of head, nota and legs strong. Head hypognathous, large, with large eyes. Antennae moniliform. Wings reduced. Tarsi 5-segmented, the 2nd segment articulated subapically, pretarsus very long. Hindlegs extremely enlarged and widened femur and tibia, latter with apical process forming nippers with the basitarsus– aperture rounded. Body lacking sclerotisation, with subequal terga and gill-like appendages. Male terminalia large, external.

Remarks. For comparison with *Strashila* see the differential diagnosis of Vosila.

Vosila Vršanský et Ren, gen.n.

Type species: *Vosila sinensis* Vršanský et Ren, sp.n.. Daohugou, China. Middle Jurassic.

Differential diagnosis. Differing from *Strashila* in having more robust pronotum and meso and metanotum, all femora more massive, hindleg nipper aperture round, and pretarsi very long. The ratio of legs is very different from *Strashila*: Forelegs femur, tibia, tarsus 0,8mm; 1,2mm; 2,4mm; compared with 0,7mm:1,6mm:2,5mm (1: 1,5: 0,63: 0,5: 0,38: 0,38: 1,13 vs. 1: 2,5: 0,7: 0,6: 0,6: 0,6: 0,8: 0,5); midlegs 1,1mm: 1,3mm: 1,8mm compared with 1,0mm:1,6mm, 2,8mm (1: 1,18: 0,45: 0,36: 0,18: 0,27: 0,82 vs. 1: 1,7: 0,6: 0,5: 0,4: 0,4: 0,7: 0,4); hindleg 1,8mm: 2,8mm: ? compared with 3,2mm:3,4mm:3,0mm (1: 1,6: 0,6: 0,33... vs. 1: 1,1: 0,35: 0,15: 0,07: 0,07: 0,17: 0,12). Generally, *Vosila* has fewer chaeta. Unlike *Strashila*, the abdominal appendages with large gill-like structures, but without lateral abdominal prolongations.

Description. Dorsoventrally flattened insect with strong cuticle (except for abdomen). Head hypognathous, large, perhaps triangular, with distinct large eyes. Antennae moniliform. Pronotum slightly transversal, wings reduced. Legs coxae short, tarsi 5-segmented, the 2nd segment articulated subapically, pretarsus very long. Hindlegs extremely enlarged and widened femur and tibia, latter with apical process forming nippers with the basitarsus– aperture rounded. Body lacking sclerotisation, with subequal terga and gill-like appendages. Male terminalia large, external.

Composition: type species only.

Derivation of name: a jigsaw: *vosila* means that which is transferred, voš [:wash:] means louse and võs [:was:] is also Latin for you, sila means power and šila means sewed.

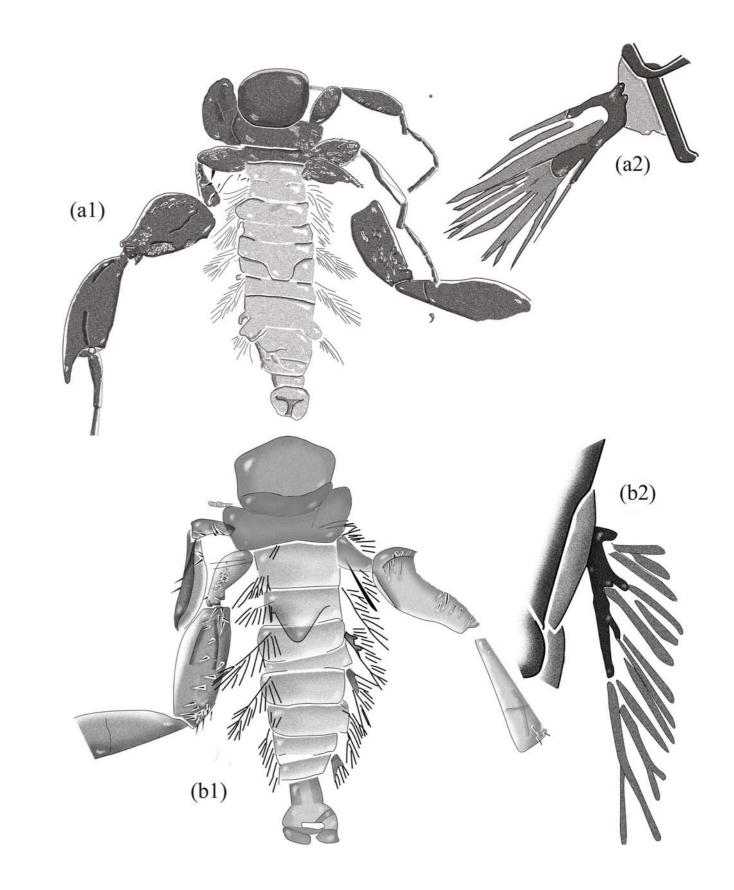


Figure 1. Supposed pterosaur parasites of the order Nakridletia ord.n. (Vosilidae): *Vosila sinensis* Vršanský et Ren, gen. et sp.n. Middle Jurassic, Daohugou, Inner Mongolia, China. Holotype CNU-PARA-001. a1) general habitus; a2) gill-like appendages. Abdomen 5mm long. b) *Parazila saurica* Vršanský et Ren, gen. et sp.n. Holotype CNU-NN-PARA-002 b1) general habitus b2) gill-like appendages. Overal body length 5.7mm.

Vosila sinensis Vršanský et Ren, sp.n. [Figs. 1a, 3a]

Holotype. CNU-PARA-001. A complete specimen. Daohugou, Inner Mongolia, China. ?Bathonian Middle Jurassic.

Description. Head covered by slightly transversal, guadrate pronotum (1.1/1.2mm). Meso and metanotum extremely narrow. Abdomen almost lacking sclerotisation, about 5mm long and 1mm wide when unfed. Abdominal appendages consisting of three distinct parts (Fig. 1b3). The basalmost articulation is weakly sclerotised, narrow, with proximal part with an aperture. The central hardly sclerotised part consists of three lobes, two proximal parts closely associated. To the central part, plain, gill-like appendages are articulated. Three to the distal lobe, eight to the central lobe, and a sigle to the proximal lobe. All gill-like appendages cover over 2mm².

Terminalia protruded from body, about 0,5mm long.

Foreleg femur robust, with numerous long sensilla, tibia only with 5 sensilla. Basitarsus with terminal claw and row of very small sensillar pitts. Segment 2 attached subapically. Measuremens 0,8mm; 1,2mm; 0,5mm; 0,4mm; 0,3mm; 0,3mm; 0,9mm. Midleg femus robust, with numerous spurs, tibia with two longitudinal ridges. Measuremens (Femur. tibia, basitarsus, tarsi) 1.1mm; 1.3mm; 0.5mm; 0.4mm; 0.2mm; 0,3mm; 0,9mm. Hindlegs asymmetrical. Right coxa very long (1.3mm), femur not very robust with numerous sensilla (1,8mm), tibia very long (2.8mm). Left femur extremely robust with two logitudinal ridges and numerous sensilla. Tibia with apical processus, very long, with two longitudinal ridges. Measuremens 1,8mm; 2,8mm; 1,1mm; 0,6mm (data of terminal tarsal segments missing). Nipper aperture formed by the apical processus and basitarsus round and wide.

Character of preservation: 1 complete specimen.

Derivation of name: after China.

Parazila Vršanský et Ren, gen.n.

Type species. *P. saurica* sp.n. (by monotypy and present designation).

Differential diagnosis. Nota wider than body, hind border of third and/or fourth abdominal segment (probably sternum) strongly arcuate, mid femora more than half hind femora width, gill-like abdominal appendages pectinate backward (unlike in Vosila with pectination on both sides).

Description. Pronotum pentangular, slightly narrowed posteriorly, widest anteriorly, with posterior median elongation. Mesonotum nearly reduced, extremely short and narrow. Metanotum distinct, wider than pronotum. Mid femur robust (length/width 1:4). Hind trochanter comparatively long, subconical, femora and tibiae extremely robust. Abdomen narrow, tapering backward, with seven pairs of gill-like appendages, basalmost as long as abdomen wide, following gradually shorter. Fourth segment with obscure sclerotised arcuate structure. Last visible abdominal segment narrow, subcylindrical. Male terminalia about as wide as penultimate visible segment, about twice as wide as ultimate one, transversal, with base (fused gonocoxae) width some 2.5 times length, with wide orifice between forceps bases. Forceps long and very thick.

Species included. Type only.

Remarks. The large pentangular pronotum is perhaps an apomorphy. Obscure triangular sternal elongation of the body is a shared apomorphy with Strashila, as in Vosila it is guadrate in outline, but in Strashila it occurs in the second segment. Strengthened mid femora is a shared apomorphy (possibly synapomorphy) with Strashila. Gill-like appendages are synapomorphic with *Vosila* (more primitive state with gill-like appendages nearly missing in *Strashila*), but the pectinate shape and polarization of veins on one side are more primitive than palm-like in Vosila. Reduced mesonotum is a shared apomorphy (perhaps a homoplasy with Strashila).

Hind legs are preserved in opposite direction to each other, which may indicate they may have been used in both positions: nipper posteriorly as in original description (Rasnitsyn 1992) as well as anteriorly as indicated by Grimaldi (2005).

The known species of Parazila is smaller than Vosila. Pronotum is of comparable length, but wider in *Parazila* (length/ width ratio 0,86: 0,92). As in *Vosila*, hindlegs are deeply asymmetrical. According to the reverse asymmetry in both genera, it is possible that *Vosila* is preserved in reverse (negative) position (impossible to approve). So the right femur of *Parazila* is very robust (length width ratio 2,16), of comparable habitus and length than left one in Vosila. Tibia is much longer in Vosila (2.8mm: 1.7mm)

Derivation of name: modified after parasitus (Latin for parasite). Gender feminine

Parazila saurica Vršanský et Ren, sp.n. [Figs. 1b, 3b]

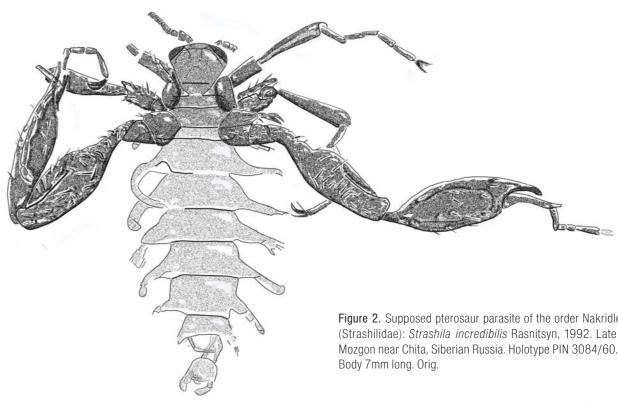
Holotype. CNU-NN-PARA-002, nearly complete male with head invisible (apparently hidden under enlarged pronotum), fore legs, most of antennae and part of mid and hind legs lost. Middle Jurassic Jiulongshan Formation. Daohugou, Inner Mongolia, China. Deposited in the Capital Normal University, Beijing, China.

Description. Overal body length 5.7mm. Pronotum transversal, with median elongation (length/width 1.17/1.42mm). Mesonotum nearly reduced (0.32/1.28mm), metanotum massive (0.35/1.84mm). Abdomen wide at most 1.13mm. Mid coxa distinct (0.64/0.28mm), femur massive (1.42/0.35mm). Hind legs asymmetrical (see genus remarks). Rigth trochanter elongate (0.71/0.35mm), femur 1.77/0.82mm, tibia 0.73/0.46mm. Left leg with apparently longer trochanter (0.92/0.35mm), less robust femur (1.70/0.74mm) and more robust tibia (?/0.67mm). Lateral abdominal appendages decreasing in length posteriorly, complete length of the best preserved fourth one is 1.24mm, the seventh one 0.57mm. The fourth appendage consists of five triples of outgrowths attached to distinct more massive base. Terminalia length/ width 0.53/0.71mm, forceps longer than half width of terminalia, about twice as long as wide, curved inward and rounded anically

Remarks. All legs are characterized by distinct ridges occurring also in both Vosila sinensis and Strashila incredibilis: these might be either real life time structures or a postmortem deformation of less rigid cuticular areas.

Derivation of name: after saurus (Latin for reptile).

Character of preservation: one nearly complete specimen.



Discussion

Terrestrial ecosystems prior to parasitoid and parasite diversifications were simpler in food web structures (Labandeira 2002) with the rather rapid appearance of major parasitoid taxa during the Middle Jurassic -Early Cretaceous. The transition to parasitoism was accomplished by modifications in the reproductive biology of numerous holometabolous lineages (Godfray 1994).

An important development in early parasitoids was a shift in larval food sources, from less nutritious plant tissues to more proteinaceous animal tissues which were often supplied by the adult (Malyshev 1968). Nevertheless, the hematophagy more likely originated from inquiline associations in vertebrate nests by a shift from nest detritivory of epidermis, feces, sebum, and other exudates to blood feeding (Balashov 1999) - this hypothesis is most relevant to the origin of ectoparasitsism in Phthirapthera, since many members of the closely related Psocoptera are nest associates of the vertebrate host (Waage 1979) as well as in Strashilidae - with the present species representing the oldest record of any ectoparasite.

Except for Strashila, the oldest possible flea Sauropthyrus longipes Ponomarenko,1976 comes from the Early Cretaceous of the Transbaikalian Siberia (Ponomarenko 1976, 1988), and the flea Tarwinia australis Jell et Duncan, 1986 from the Early Cretaceous of Australia (Riek 1970).

The 44myr old bird (ancestor to modern Anseriformes (swans, geese and ducks) or Charadriiformes (shorebirds)) louse Megamenopon rasnitsyni (Insecta: Phthiraptera: Amblycera: Menoponidae) from the crater of the Eckfeld maar in Germany has feather remnants in the

Figure 2. Supposed pterosaur parasite of the order Nakridletia ord.n. (Strashilidae): Strashila incredibilis Rasnitsyn, 1992. Late Jurassic,

foregut, indicating an early origin for lice, perhaps inherited from earlyfeathered theropod dinosaurs (Wappler et al. 2004).

Voigt (1952) described and illustrated eggs of sucking lice (Phthiraptera: Anoplura) attached to mammal hair imbedded in Baltic amber, as well as a Miocene Lutzomyia swarm was preserved with strands of mammalian hair (Peñalver & Grimaldi 2005).

Another pterosaur parasite, Saurodectes vrsanskyi Rasnistyn et Zherikhin, 1999 was excluded from Anoplura (Dalgleish et al. 2006) and perhaps also deserves its own order. The same author excluded fossil mites from Anoplura (Kumar 2004, Kumar and Kumar 1999, 2001).

Before the phylogenetic relation of the new order is analysed, immense homoplasies (convergences) with lice are explained . The independently achieved characteristics of the Strashilidae and the Pediculidae lice parasitising humans are 1) Nipper on hindlegs formed by apical tibial processus, basitarsus and its terminal spur (2); 3) Leg asymmetry resulting in lateral movements - possibly related to their heterozygoty; 4) Abdominal stigma-joined processi, with attached gill-like filaments (Pthirus pubis segments 1-5 closely crowded - stigmata of segments 3-5 apparently lying in one lateral processes); 5) Notum reduced to large extant; 6) protruded male terminalia. 7) Dorsoventally flattened head and probably 8) reduced labial palps (large palp would be visible in the specimen).

Differences might be restricted to compound eyes and antennae which are reduced (3-5 antennal segments) in lice.

Nevertheless, nipper (1)+2): is paradoxically formed at the dorsal part of the tibia in the new order and gill-like filaments (4)) are wide, unlike sensilla-based in lice. The relation of both taxa might be definitely excluded based on the presence of the primitive, 5-segmented tarsi of all legs, a characteristic lost in the Pennsylvanian (Mississippian) Psocoptera. The close relation of the psocopteran family Liposcelididae and lice is well documented, excluding the possibility of the Strashilidae belonging to lice. Liposcelididae are the sister taxon to the louse suborder Amblycera, making parasitic lice (Phthiraptera) a polyphyletic order - parasitism independently arose twice within Psocodea, once in the common ancestor of Amblycera and once in the common ancestor of all other parasitic lice (Johnson et al. 2004). The most primitive stem group represented by Cretoscelis burynitica of the family Liposcelididae was reported from the mid-Cretaceous (~100 Myr) of Myanmar, with lice diversification time estimated at 145myr, and with an indication that the hosts of lice would have been early mammals, early birds and possibly other feathered theropod dinosaurs, and/or haired pterosaurs (Grimaldi & Engel 2006).

In particular, the apomorphic presence of articulations between the basal plate, mesomere and ventral plate (= sclerite on the permanently everted endophallus) is observed consistently throughout the psocid families Pachytroctidae and Liposcelididae and the louse suborder Amblycera, providing support for a clade composed of these three groups, although possible homoplasy was detected in some lschnocera (Yoshizawa & Johnson 2006) – supporting the polyphyly of lice. Alternatively, parasitism may have evolved once and been subsequently lost in the Liposcelididae (Murrell and Baker 2005). The close relationship between Phthiraptera and Liposcelididae, and the elevated substitution rate of mtDNA appears to originate in the common ancestor of Phthiraptera and Liposcelididae, and directly corresponds to an increased G+C content (Yoshizawa & Johnson 2003). Thus, the relation of lice and Strashilidae may be definitively excluded.

The *phylogenetic relations of the Strashilidae* are within holometabolans. Based on the structure of male terminalia, with characteristic aedeagus, the presence of a sucking beak, and articulated volsellae with gonostyli, Strashilidae can be placed within Mecopteroidea (Rasnitsyn 1992). Their unique morphology and a separate ordinal rank can be finally concluded only after excluding the eventual placement within basal fleas. All things being the equal, all living fleas are laterally compressed and this character is considered as plesiomorphical within fleas (Grimaldi 2005), and Mecoptera paraphyletic in respect to fleas as a sister group to Boreidae are supported by molecular evidence based on 18S rDNA (Whiting 2002).

Byers (1996) indicates fleas have more in common with nematocerous Diptera than with Mecoptera, and the sperm structure of Boreidae and Siphonaptera differs significantly (Dallai et al. 2003), but the Mecoptera + Siphonaptera form a relatively well-supported monophyletic group. However, the placement of *Nannochorista* as a sister group to the fleas is not supported by a more extensive molecular and morphological analysis (Whiting 2002), which argues for a sister group relationship with Boreidae. The monophyly of Siphonaptera and Ceratophylloidea (Leptopsyllidae+ Ceratophyllidae+ Ischnopsyllidae) is well supported. However, phylogenetic relationships among fleas are poorly known (Lewis & Lewis 1985).

In contrast, Strashilidae are flattened dorsoventrally, and possess a wide pronotum, which excludes the possibility of presenting stem fleas - their ordinal rank is thus entirely natural.

Another argument against the relation of the Strashilidae and Siphonaptera is that the parasitism of fleas to flying vertebrates is a phylogenetical novelty. Peculiarities of the host-parasite relationships in the family lschnopsyllidae consist of their connection with relatively young bat families Vespertilionidae and Molossidae. Ischnopsyllidae originated during the Paleocene or, more likely, during the terminal Eocene- Oligocene in south-eastern Asia – from here on the tribes Chriopteropsyllini and Ischnopsyllini spread over in Afrotropical, Indo-Malayn and Golartic regions, the tribe Porribiini in Australia, while the tribe Sternopsyllini in the Neotropical region. Ancestors of the tribe Sternopsyllini reached South America via Australia and Antarctica. Fleas of the tribe Nycteridopsyllini penetrated into North America from Asia later via the Beringian bridge (Medvedev 1990).

The terminalia of Strashilidae are characteristic of holometabola and related to the Mecopteroidea, but with primitive volselae, which allows the attribution of the Strashilidae as a sister group to the Mecoptera, and possibly Mecopteroidea. Terminalia of the Protomecoptera are unknown.

The analyses of <u>coevolutionary relationships</u> between host and parasite phylogenies, is made extremely difficult by the complex interplay of cospeciation, host switching, sorting (extinction), duplication (intrahost speciation) and inertia (lack of parasite speciation) events, all of which may produce incongruence between host and parasite phylogenies (Paterson et Banks 2001)

The evolutionary history of mammal-flea associations has been shown to involve mainly association by colonization with frequent host switching, rather than association by descent (Traub, 1980; Krasnov & Shenbrot, 2002; Lu & Wu, 2003).

Page et al. (1998) pointed out that the cytochrome b is evolving two to three times more rapidly in lice than in birds, and louse cytochrome b is highly divergent compared to that of most other insects.

Investigations into the coevolutionary history of seabirds (orders Procellariiformes and Sphenisciformes) and their lice (order Phthiraptera) and examination of the codivergent nodes revealed that seabirds and lice have cospeciated synchronously and that lice have evolved at around 5.5 times the rate of seabirds. (Paterson et al 2000).

Hafner & Nadler (1988) find a high degree of concordance in the branching patterns of the trees, which suggests that there is a history of cospeciation in this host-parasite assemblage. In several cases where the branching patterns were identical in the host and parasite phylogenies, the branch lengths were also very similar, suggesting that the speciation of these hosts and ectoparasites was roughly contemporaneous and causally related.

The occurrence of numerous parasites in a single pterosaur host is questionable. In living hosts, some threshold of defence against parasites in the host species is present, which limits the host's ability to cope with multiple parasite species (e.g. because of presumably costly defence systems - Schmid-Hempel & Egert 2003) but instead maintains their pressure (expressed as a number of parasite species) at a 'tolerable' level (Combes 2001).

Very little can be extracted about either principal (currently the one used by the majority of individuals in the parasite population) and/or the

original (the one in which the parasite first evolved) <u>host of the</u> <u>Strashilidae</u>. Attributing Strashilidae as pterosaur parasites is based on the presence of strong claws on all extremities, long strong hindlegs with distinct nippers (*chela*), adapted for membrane phoresy such as in living bat insect ectoparasites (c.f., long legs of the Streblidae flies); and an unsclerotised body apparently serving as a blood reservoir (Rasnitsyn 1992). These adaptations are even more apparent in the present genus *Vosila*, where sclerite margins are unsclerotised in the center – a homologue to that of living lice, and the nipper is plesiomorphically adapted for phoresy on hairs with a circular diameter (compared with pinsette-like in *Strasila* adapted for advaced, plain, hairs).

A blood feeding adaptation excludes the possibility of hair and/or feather feeding, but cannibalism in pre-imaginal stages remains obscure. In fleas, the larvae (except for *Uropsylla tasmanica*) are not parasitic and feed on organic matter found in the nest of the host, but third-instar larvae readily cannibalise naked pupae, however a complete cocoon structure can protect pupa from cannibalism (Lawrence & Foil, 2002). Interspecific cannibalism during periods of food shortage might be complicated by intraspecific cannibalism. A strong female bias caused by their larger size during periods of lowest food availability allows them to cannibalise males under conditions of food shortage (Krasnov et al. 2005a).

Rich and diverse sensillar apparatus suggest a high variety of cues in searching for hosts. Living fleas determine vibrations, increased concentration of CO_2 , increased temperature, light (Benton & Lee 1965, Cox et al. 1999, Humphries 1968) as well as host odour (Crum et al. 1974 and Vaughan & Mead-Briggs 1970).

The aquatic habits which may be excluded by analogy with living water mammal ectoparasites. E.g., *Antarctophthirus ogmorhini* from the Weddell seal *Leptonychotes weddellii* are: (1) the cuticle of the ventral and lateral surfaces is 1:3 thinner than that of the dorsal surface, (2) the body has numerous stiff spines which are covered by a thick layer of the seal's sebum that closely surrounds the body of the louse, (3) the whole body is covered by a close layer of leaf-like scales which are apparently able to trap air bubbles and thus to provide a small zone of air close to the surface of the cuticle (Mehlhorn et al 2002). However, the function of gill-like appendages remains obscure.

In the future, the presence of ectoparasites may be investigated indirectly by studying the presumable hosts. By analogy, feral pigeons (*Columba livia*) with impaired preening, owing to slight bill deformities, have higher louse loads (Phthiraptera: Insecta: Ischnocera) than pigeons with normal bills. High louse loads reduce the survival of pigeons, suggesting that lice select for efficient preening and against bill deformities. In a reciprocal experiment, preening with a normal bill selects for a small body size in lice, which may facilitate their escape from preening (Clayton et al. 1999).

Most individuals of the parasite occur on a few host individuals, while most host individuals have only a few, if any, parasites (Anderson & May 1978). Possible traits for preservation of the present specimens are disarticulation from the host during preening near or directly in the water or, although never found associated, from a dead vertebrate. The hosts' diving behaviour can effectively influence ectoparasite (lice) communities (Felso & Rozsa 2006). The present specimens apparently fossilised completely without blood. Both specimens perhaps originated from an exhausted animal which soon died in the water. Generally, females survive longer than males at all air temperatures, except for the highest temperature when the survival time of both sexes was similarly low; males of both species survived for less time than females at all RHs (Krasnov et al. 2002a). The preserved specimens also perhaps represent at least once fed individuals, because newly emerged fleas survived for a significantly longer time.

Even based on only four specimens, it must be noted that the sex is most commonly female-biased in ectoparasites. One possible explanation comes from the preservation potential, influenced by water content, which is significantly higher in fed males: CO₂ emission rates of the larvae exceed that of the adults by 2.6-fold and the pupae by 7.3 times. Water content differed between fed (range approx. 67–69% of body mass) and newly emerged adults (range approx. 73–75% of body mass). Although no differences were noted between the water content of newly emerged males and females, fed males had significantly higher water content than fed females. Adult males being the lightest 0,102mg when unfed and fed adult females ca. 0,263mg (0,210 unfed) being the heaviest. The decrease in water content of the females compared to the males may reflect a greater accumulation of fat for subsequent egg production (Fielden et al 2004)).

Krasnov et al. (2005c) validated the nutritional and/or energetic cost of host resistance, measured as host-mediated parasite fitness loss, as well as possible adaptive stress-induced immunosuppression (egg production was significantly higher in fleas parasitizing underfed than control animals. Survival of new generation imagos was lowest in fleas from parents on hosts with the highest food limitation. By contrast, survival of parent fleas was highest on hosts offered 30% of maintenance energy intake. Food availability for hosts affected the survival of eggs and larvae produced by fleas on these rodents, but did not affect the survival of pupae. The highest larval survival was recorded in fleas on rodents with 30% of maintenance energy intake).

The rarity of fossil parasites is not necessarily associated with the rarity of host. Based on 57 flea-mammal associations from Slovakia, Stanko et al. (2006) suggests that different flea-host associations are governed by different regulating mechanisms, but different regulation mechanisms may act simultaneously within the same flea-host associations (relationships between flea abundance or prevalence and host abundance were either negative (23) or absent (34)).

The same source data (Krasnov et al. 2006b) reveal that mean abundance and species richness of fleas increased with an increase in host age, although the pressure of flea parasitism in terms of number of fleas per unit host body surface decreased with host age. They also found two different patterns - a peak of flea aggregation and a trough of flea prevalence in animals of middle age classes, and an increase of both flea aggregation and flea prevalence with host age.

<u>Host size</u> can be investigated by analogy - according to a positive relationship between body size and hair-shaft diameter (e.g., in pocket gophers), a positive relationship between body size and head-groove width (in chewing lice) and a positive relationship between gopher hairshaft diameter and louse head-groove width. Changes in body size of chewing lice are driven by a mechanical relationship between the parasite's head-groove dimension and the diameter of the hairs of its host. Louse species living on larger host species may be larger simply because their hosts have thicker hairs, which requires that the lice have



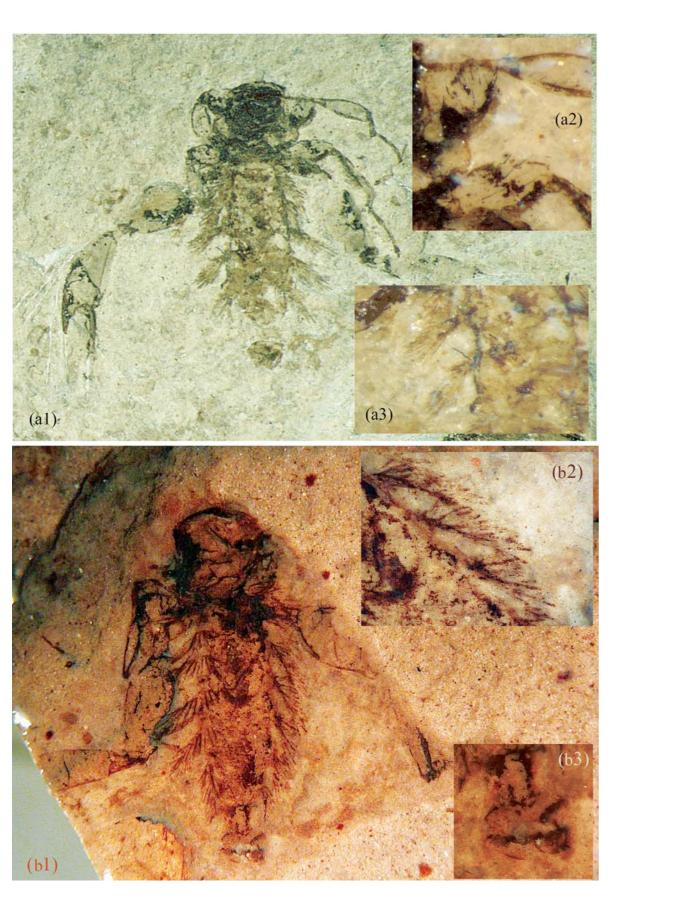


Figure 3. Supposed pterosaur parasites of the order Nakridletia ord.n. (Vosilidae), Middle Jurassic, Daohugou, Inner Mongolia, China: Vosila sinensis Vršanský et Ren, gen. et sp.n. Holotype CNU-PARA-001. a1) general habitus; a2) detail of fore and middle femur and tarsus with sensillae; a3) gill-like appendages (a2-3 submerged in alcohol). Abdomen 5mm long. b) Parazila saurica Vršanský et Ren, gen. et sp.n. Holotype. CNU-NN-PARA-002 submerged in alcohol; b1) general habitus b2) gill-like apperndages. Overal body length 5.7mm.



near Chita, Siberian Russia. Holotype PIN 3084/60 submerged in alcohol, under polarized light. a1) general habitus; a2) details of head and antenna; a3) terminalia; a4) hind tarsus (PIN 3084/60 counterpart). Body 7mm long.

a wider head groove. The study of gopher hair-shaft diameter and louse head-groove dimensions suggests that there is a 'lock-and-key' relationship between these two anatomical features (Morand et al. 2000).

Reed et al. (2000) examined the relationship between mammalian hair diameter and body mass at interordinal, intrafamilial, intrageneric, and intraspecific taxonomic levels and showed a significant, positive allometric relationship between hair diameter and body size. The allometric coefficient (alpha) ranged from 0.13 to 0.33. Within pocket gophers (Geomyidae), a significant positive relationship exists between hair diameter and rostral groove dimensions of their chewing lice, Geomydoecus, which use the rostral groove to grasp the hairs of their host. Coupled with previous evidence of a strong allometric relationship between rostral groove width and louse body size, findings suggest that hair diameter of the host is an important determinant of body size in chewing lice that parasitize pocket gophers.

Large-bodied host species often harbor large-bodied parasites (Harrison's rule). Whatever the reason, this rule does not hold true in all body lice possibly because selection on body size is mediated by community-level interactions between body lice (Johnson et al. 2005).

Figure 4. Supposed pterosaur parasite of the order Nakridletia ord.n. (Strashilidae): Strashila incredibilis Rasnitsyn, 1992. Late Jurassic, Mozgon

- The absence of nutrition finally resulting in the death of the host might result in a decrease in size of the parasite (lice are variable in size because conditions might change - Saxena 1988). Therefore, by analogy, it is possible that the preserved specimens are on the lower levels of the size variability scale.
- Lice cannot establish viable populations on novel hosts that differ in size from the native host. Lice could remain attached to, and feed on, hosts varying in size by an order of magnitude. However, they could not escape from preening on novel hosts that differed in size from the native host (Clayton et al. 2003), which might be further support for the strict specificity of the Strashilidae. This general prediction that parasites of large-bodied host species, which tend to be long-lived, should specialize on these hosts, whereas parasites of small host species, which represent more ephemeral and less predictable resources, should become generalists appears supported by independent living fleas (Krasnov et al. 2006ac).
- Fleas also develop specific anatomical features such as sclerotinised helmets, ctenidia, spines and setae which anchor the flea within the host fur to resist the host's grooming efforts, which correlates with particular characteristics of the host's fur and grooming pattern (Traub 1985).

Additionally, there is a positive correlation between body size and range size (Brown 1995, Gaston and Blackburn 1996a, Gaston and Blackburn 1996b). Habitat specialization of a parasitic species can be considered the equivalent of its host specificity, because a host represents the habitat for a parasite. In general, host specific fleas have more restricted geographical ranges than host opportunistic fleas. Flea species with a broad geographic range are not only capable of exploiting more host species, but they also exploit host species from a wider range of taxa (Krasnov et al 2005e)

Further support for the specificity of the Strashillidae is within flea hosts - larger hosts have fewer flea species, but fleas were more prevalent. Increased host species richness correlated with flea species eye size (Bossard 2006), extremely well developed in the Strashilidae. Interestingly, increased flea species richness was correlated with larger geographical ranges and the stable locomotion of hosts. Hosts from habitats of moderately low productivity (sage and grass) and size 10-33 g, had the highest flea species richness.

The effect of blood sucking parasites on the pterosaur host was perhaps significant. Fifty fleas feeding on a gerbil consumed 3.68+/-1.19 mg of blood, in total amounting to 34.3+/-1.8% of body mass of a starving flea and only about 0.17% of the blood volume of the host. The average daily metabolic rate of the parasitized gerbils (7.75 kJ g(-0.54)d(-1)) was 16% higher than that of non-parasitized gerbils (6.69 kJ g (-0.54)d(-1)). In addition, at zero metabolizable energy intake, the parasitized gerbils (4.34 vs 3.95% body mass d(-1)) (Khokhlova et al. 2002).

The host represents a geographic locality for the parasite, and the distance between hosts - an extrinsic barrier – allopatric <u>speciation</u> in one geographical area (Mc Coy 2003). More species are known to have originated on the same host, such as human lice, and also some lchnocerans (Cruickshank et al 2001).

Phylogenetically, Strashilidae are more related to fleas, as holometabolans, rather than lice, but the life cycle, by morphological analogy, is presumed to be similar to lice. Lice are the only permanent insect ectoparasites, exhibiting a high degree of host specificity, having no parallel in most other metazoans. Their transmission occurs mostly opportunistically when hosts are in close contact with each other, such as during breeding. Specializations of ~3000 species in the diet of lice underpin their major taxonomic divisions and they can be broadly separated into those that feed on skin debris, feathers and fur, and those that have specialized in blood feeding.

The origin of parasitism in Strashilidae appears to have a similar pattern to lice. While Pthirapterans are abundant on birds, only 6% of the almost 2000 flea species parasitize birds (Marshall 1981).

The superficial resemblance with the primate attacking Pediculidae is surprising, being most probably the result of the social life of pterosaur or eventually an unknown group of flying homeiothermous vertebrates. Anoplura and also Pediculidae indicate close relationships between hosts of related taxa.

The Strashilidae exhibit a high degree of specialisation: Vosilidae in possessing unique gill-like filaments, Strashilidae with a pinsette-like nipper being adapted for phoresy by attachment on plain hairs.

Nevertheless, sharing a host can not be excluded – e.g., a significant positive relationship between the numbers of host species infested by flea sister species was found (Mouillot at al. 2006).

The rationale for the nestedness (the nestedness-anti-nestedness continuum observed in endoparasites is via selective accumulation of parasite species rather than interactions among those parasite species (Poulin and Valtonen 2001)) in parasite communities is that nested species subsets are a common pattern in many types of communities found in insular or fragmented habitats (Patterson and Atmar 1986, Bolger et al. 1991). Hosts can be considered as biological islands at three levels: host individual influenced by epizootical processes, host population influenced by biogeographical processes, and host species (Kuris et al. 1980).

Lice can infest all places with trichia, including eyelashes (Shan 1990). Apparent asymmetry in hidlegs of both species is also notable where the right femur is significantly more robust. This might be the result of lateral crab-like movements, similar to that of Pthirus pubis (Pediculidae) which also resembles crustaceans in notum fusion and in the nipper.

Earlier, it was presumed, that parasites, with their reduced morphological complexity fitted well into their mode of life and were good examples of evolution's inexorable march into dead ends (Noble and Noble 1976). Nevertheless, transitions from specialist to generalist strategies have occurred more frequently than the reverse during the evolutionary history of tachinid flies, a group of endoparasitoids of insect hosts - generalist tachinid species tend to be the most derived, i.e., they tend to occupy branch tips in the phylogeny of the group (Stireman 2005).

Among flea species, generalists exploiting many host species consistently achieve a higher abundance (mean number of fleas per individual host) than specialists using only one or very few host species (Krasnov et al. 2004c) and evolutionary changes in host specificity are clearly reversible (Krasnov et al 2006c). Asymmetrical competition where the generalist is expected to be more sensitive to competition than the specialist is supported for parasites (Dawson et al. 2000; Perlman & Jaenike, 2001).

Nevertheless, the extinction of the present order might have been caused by their presumed strict specialisation, which disallowed host switching, as was commonly observed in population peaks of living fleas (Krasnov et al. 2004b).

Additionally, Poulin et al. (2006) found positive relationships between the number of host species used and clade rank across all of his 297 studied species, as well as within one of four large families and one of seven large genera investigated separately, suggesting the specificity may have tended to decrease in many flea lineages, a process that could have been driven by the benefits of exploiting a wide range of host species.

Krasnov et al. (2004a) suggests that host specificity in fleas is to a large extent phylogenetically constrained, while still strongly influenced by local environmental conditions - in the majority of cases, the taxonomic distinctness of the hosts exploited by a flea is no different from that of random subsets; host specificity varies significantly more among flea species than within flea species and in the vast majority of flea species, neither of our two measures of host specificity correlated with either the regional number of potential host species or their taxonomic distinctness, or the distance between the sampled region and the center of the flea's geographical range. However, in most flea species host specificity correlated with measures in the deviation of climatic conditions (precipitation and temperature) between the sampled region and the average conditions computed across the flea's entire range. Although there was a conducted and experimental interspecific hybridization between *Nosopsyllus fasciatus* and *N. mokrzeckyi* (Yakunin & Kunitskaya 1992), the genetic differentiation between populations of conspecific lice on different host species in two studied genera of lice identified substantial, 10-20% sequence divergence - in the range of that often observed between species of these two genera. (Johnson et al. 2002). The louse 12S rRNA domain III secondary structure displays considerable variation compared to other insects, in both the shape and number of stems and loops, which confirms the highly distinctive nature of molecular evolution in these insects (Page et al. 2002).

Extanct insect ectoparasites can be attributed to two main ecological groups, each represented by a separate order: 1) hemimetabolous lice – i.e., without pupa, living the entire cycle on the host and 2) holometabolous fleas with alternating periods on the hosts and periods in the hosts' burrows or nests – the larvae are free-living, feeding on organic debris.

According to the morphology (see below), the <u>life cycle</u> of the Strashilidae was perhaps more similar to lice – i.e., certain stages spend their lives on the host, unlike most fleas, in which all immature stages except adults are spent off the host. Specifically, like, restricted to mammals Anoplura, feeding solely on blood, unlike Amblycera which chew away at younger feathers and soft areas of the skin, causing localized bleeding from which some can drink, and also unlike the avian site specific lschnocera drilling through thick skin.

Nevertheless, many flea larvae also feed not only on organic debris but also on the dried blood of the host obtained through the faeces of adults (Krasnov et al. 2005d).

In contrast to fleas, which survived separated from their host (*Meles meles*) for 89 days, with 50% mortality at 35 days, lice survived only 3 days, which can significantly support the badger's habit of frequently swapping dens with a mean period of return of 6 days. This is unlikely to bring about significant mortality of adult fleas but may effectively eradicate lice (Cox et al. 1999). *Pthirus pubis*, is relatively immobile when on the host, remaining attached and feeding for hours or days on one spot without removing its mouth parts from the skin. Neither larvae not adults can survive more than twenty-four hours without feeding bluish-gray discoloration of the skin is due to poisonous saliva injected by the crab louse, similar to the melanoderma caused by the body louse (Riley & Johannsen 1938).

The mature adults live for about 15 to 25 days. Neither nymphs nor adults move about very much. While feeding, a crab louse grabs human hairs with at least one of its second or third legs which are adapted for this purpose. Lice do move about slowly after molting.

Dispersion is mostly by adult stages, and is unaffected by sex, age and blood gender of host and neither population density nor hunger (Takano-Lee et al. 2005). Low infestation is also characteristic for time after hibernation (Sosnina & Davidov 1975).

After emergence from the pupa and cocoon, adult fleas must locate a suitable host to complete their life cycle (loff 1941). Since a host may

not always return in a regular or predictable manner to its nest or resting area, the survival of fleas depends in part on their ability to use other host species (Sarfati et al. 2005). This is apparently not the case for Vosilidae, which are presumed to be strictly specific.

By analogy, birds in arid regions have fewer ectoparasitic lice than birds in humid regions. Low humidity reduces the number of lice, even when host defenses are held constant, which confirms this abiotic factor being substantial for parasite pressure and suggests that humidity may influence host life history evolution through its impact on ectoparasites (Moyer et al. 2002).

Dispersal of avian ectoparasites can occur through either vertical transmission from adult birds to their offspring in the nest or through horizontal transmission between adult birds or through phoresy. Chewing lice are mainly horizontally transmitted among adults (bee-eater) and mainly among pair members, whereas vertical transmission between parents and nestlings is less frequent (Darolova & Krištofík 2001).

Parasites face a trade-off between the choice to attack less defended but lower-quality, *vs* more defended but higher-quality hosts. The reproductive output of a parasite will be higher when exploiting energy deprived hosts if the fitness increment due to reduced host defences is higher than the fitness decline due to lower quality of resources extracted from a host (Krasnov et al. 2005cd).

Darskaya (1970b) and Vatschenok (1988) proposed a classification of fleas based on their annual cycle patterns as follows: (1) adult fleas active and reproduce all year-round; (2) adult fleas active all year-round, but reproduce in warm season only; (3) adult fleas active and reproduce in warm season only; (4) adult fleas active and reproduce most of the year, except for the hottest and driest periods when fleas survive in cocoons; and (5) adult fleas active and reproduce only in the cold season.

The parasite population might have multiple peaks, and/or activity may be restricted to a particular season such as winter in arid areas. At the beginning of the activity, it is often female-biased, often cocooning during the summer. The female bias during the early phase of activity may be considered as reproductive pre-adaptation allowing for a fast population increase (Krasnov et al. 2002b).

Hawlena et al. (2005) found flea distribution changed as a function of flea density-from juvenile-biased flea parasitism (the "poorly fed host" hypothesis) at low densities to adult-biased flea parasitism (the "well-fed host" hypothesis) at high densities. Other factors that influenced flea preference were soil temperature and the presence of ticks.

The host may not always return in a regular or predictable manner to its nest or resting area where the immature fleas develop. The survival and reproduction of fleas are therefore dependent on a combination of environmental factors, including favourable climatic conditions for the development of the immature stages and for adults to survive unpredictable and sometimes lengthy periods without a bloodmeal. This dependence results in seasonal changes of flea life history parameters, e.g. their abundance, pattern of parasitizing of hosts and rate of reproduction (Marshall 1981).

Insect ectoparasites such as the present extinct species, were exposed to strong and/or specific *immune attacks* because of the association with host major immune defence systems in blood and skin associated

lymphoid tissues (Wikel 1996). Additionally, digestion in ectoparasites such as fleas is intracellular and they lack a peritrophic membrane (Vatschenok 1988) which, in many arthropods, separates ingested food from the gut epithelium and, thus, may restrict penetration of ingested immune effector components (Eiseman & Binnengton 1994).

Even surface feeding sheep louse (*Bovicola ovis*) ingesting lipid, scurf, bacteria and loose stratum corneum squames, stimulate an immune response in sheep and this response may play a part in regulating the size of louse populations (James 1999).

Apparently, even the weak attack of a parasite triggers the immune system. However, this system could not overcome an attack by a large number of fleas, perhaps due to their additive immunosuppression effect and the cost of the immune system (Schmid-Hempel & Egert 2003).

Activation of an immune response and even maintenance of a competent immune system is an energetically demanding process that requires tradeoff decisions among competing energy demands for growth, reproduction, thermoregulation, work and immunity (Sheldon & Verhulst 1996).

As a result, in many non-tropical vertebrate animals, disease prevalence is increased during periods of food shortage compared with periods when food is readily available (Lochmiller, Vestey & McMurray 1994). However, if food limitation occurs in a predictable manner (e.g., seasonally), it can be advantageous to suppress other functions, including reproduction, rather than suppress the immune function. Indeed, the 'winter immunoenhancement hypothesis' was suggested by Nelson & Demas (1996) to explain the increase in the immune parameters during winter reproduction break in small mammals from temperate environments (Lochmiller & Dabbert 1993; Lochmiller *et al.* 1994).

Furthermore, stress, such as food limitation, may activate the hypothalamic-pituitary-adrenal axis and increase plasma levels of glucocorticoid steroids (Råberg *et al.* 1999) which are largely immunosuppressive. Indeed, reduced food availability was shown to elevate corticosterone concentrations and suppress immune function (Demas & Nelson 1998). Råberg *et al.* (1999) argued that immunosuppression via neuroendocrine mechanisms is adaptive because it allows the avoidance of hyperactivation and subsequent immunopathology during stressful situations.

An important link to the living host includes males being generally less immunocompetent and more susceptible to parasites than females (e.g. Olsen and Kovacs, 1996; Poulin, 1996; Schalk and Forbes, 1997), resulting from the immunosuppressive function of androgens (Folstad and Karter, 1992) and a higher level of circulating immune complexes in females than in males (Khokholova et al 2004).

Some components of host immune defences may operate simultaneously against all kinds of parasites, whereas investment by the host into specific defences against one type of parasite may come at the expense of defence against other parasites, which suggests the existence of a process of apparent facilitation among unrelated taxa in the organization of parasite communities (Krasnov et al. 2005b). Authors proposed explanations based on host immune responses, involving acquired cross-resistance to infection and interspecific variation in immunocompetence among hosts.

Acknowledgemens.

We thank Prof. AP Rasnitsyn, Graeme Butler and an anonymous reviewer for fruitful advice, revision of the manuscript and linguistical correction, Dr. J. Krištofik and Dr. Cyprich for lice literature supply and help, and Martin Česanek for editorial help and layout. Supported by the UNESCO-Amba, IGCP 458; National Natural Science Foundation of China (Nos. 30430100, 40872022), the Nature Science Foundation of Beijing (No. 5082002), Scientific Research Key Program (KZ200910028005) and PHR Project of Beijing Municipal Commission of Education; VEGA 6002, 2/0125/09, MVTS and the Literary Fund.

References

- Anderson RM, May RM (1978) Regulation and stability of host–parasite population interactions. I. Regulatory processes. *Journal of Animal Ecology* 47, 219–247.
- Araujo A, Ferreira LF, Guidon N, Maues de Serra Friere, Reinhard KJ, Dittmar K. Ten thousand years of head lice infection. *Parasitology Today* 2000; 16: 269.
- Balashov YS (1999) Evolution and haematophagy in insects and ticks. *Entomological Review* 79, 943-954.
- Benton AH, Lee SY (1965) Sensory reactions of Siphonaptera in relation to host-finding. *Am. Midl. Nat.* 74 (1965), 119–125.
- Bildfell RJ, Mertins JW, Mortenson JA, Cottam DF (2004) Hair-loss syndrome in black-tailed deer of the Pacific northwest. *Journal of Wildlife Diseases* 40, 4, 670-681.
- Bolger DT, Alberts AC & Soule ME (1991) Occurrence patterns of bird species in habitat fragments: sampling, extinction, and nested species subsets. Am. Nat. 137: 155–166.
- Boll-Klatt A, Beurich H, Schmeling-Kludas C (2003) "Lice and fleas". Cardiological comorbidity in cardiac anxiety neurosis. *Psychotherapeut* 48, 1, 47-49.
- Bossard RL (2006) Mammal and flea relationships in the Great Basin Desert: From H. J. Egoscue's collections. *Journal of Parasitology* 92, 2, 260-266.
- Brown JH (1995) Macroecology. Univ. Chicago Press.
- Byers GW (1996) More on the origin of Siphonaptera. *Journal of the Kansas Entomological Society* 69, 3, 274-277.
- Clayton DH, Lee PLM, Tompkins DM, Brodie ED (1999) Reciprocal natural selection on host-parasite phenotypes. *American Naturalist* 154, 3, 261-270.
- Clayton DH, Bush SE, Goates BM, Johnson KP (2003) Host defense reinforces host-parasite cospeciation. *Proceedings of the National Academy of Sciences of the United States of America* 100, 26, 15694-15699.
- Coles GC, Hadley PJ, Milnes AS, Green LE, Stosic PJ, Garnsworthy PC (2003) Relationship between lice infestation and leather damage in cattle. *Veterinary Record* 153, 9, 255-259.
- Combes C (2001) Parasitism. The ecology and evolution of intimate interactions. University of Chicago Press, Chicago.
- Cox R, Stewart PD, Macdonald DW (1999) The ectoparasites of the European badger, Meles meles, and the behavior of the host-specific flea, Paraceras melis. *Journal of Insect Behavior* 12, 2, 245-265.

- Cruickshank RH, Johnson KP, Smith VS, Adams RJ, Clayton DH, Page RDM. (2001) Phylogenetic analysis of partial sequences of elongation factor 1 alpha identifies major groups of lice (Insecta: Phthiraptera). *Molecular Phylogenetics and Evolution* 19, 2, 202-215.
- Crum GE, Knapp FW, White GM (1974) Response of the cat flea, Ctenocephalides felis (Bouche), and the Oriental rat flea, Xenopsylla cheopis (Rothschild), to electromagnetic radiation in the 300–700 nanometer range, *J. Med. Entomol.* 11, 88–94.
- Dalgleish RC, Palma LR, Price RD, Smith VS (2006) Fossil lice (Insecta: Phthiraptera) reconsidered. *Systematic Entomology* 31, 4, 648-651.
- Dallai R, Lupetti P, Afzelius BA, Frati F (2003) Sperm structure of Mecoptera and Siphonaptera (Insecta) and the phylogenetic position of Boreus hyemalis. *Zoomorphology* 122, 4, 211-220.
- Darolova A, Konig C, Kristofik J (1998) The relation between colony size, breeding density and ectoparasite loads of adult European beeeaters (Merops apiaster). *Ecoscience* 5, 2, 156-163.
- Darolova A, Kristofik J (2001) Horizontal and vertical ectoparasite transmission of three species of Malophaga, and individual variation in european bee-eaters (Merops apiaster). *Journal of Parasitology* 87, 2, 256-262.
- Darskaya NF (1970) Ecological comparisons of some fleas of the USSR fauna. *Zoologicheskii Zhurnal*, 49, 729–745 (in Russian)
- Dawson PS (1970) A further assessment of the role of founder effects in the outcome of Tribolium competition experiments. *Proceedings of the National Academy of Sciences of the United States of America* 66, 1112-1118.
- Demas GE, Nelson RJ (1998) Photoperiod, ambient temperature, and food availability interact to affect reproductive and immune function in adult male deer mice (Peromyscus maniculatus). *Journal of Biological Rhythms* 13, 253–262.
- Eiseman CH, Binnengton KC (1994) The peritrophic membrane its formation, structure, chemical-composition and permeability in relation to vaccination against ectoparasitic arthropods. *International Journal for Parasitology* 24, 15–26.
- El Najjar MY, Mulinksi TMJ (1983) Mummies and mummification practices in the southwestern and southern United States. In: Cockburn A, Cockburn E. eds. Mummies, Diseases and Ancient Cultures. Cambridge.; pp. 103-117.
- Ewing HE (1924) Lice from human mummies. *Science* 1924, 60, 389-390. Fielden LJ, Krasnov BR, Khokhlova JS, Arakelvan MS (2004) Respiratory
- gas exchange in the desert flea Xenopsylla ramesis (Siphonaptera: Pulicidae): response to temperature and blood-feeding. Comparative Biochemistry and Physiology - Part A: *Molecular & Integrative Physiology* 137, 3, 557-565.
- Folstad I, Karter AJ (1992) Parasites, bright males and the immunocompetence handicap. *Amer. Nat.* 139, 603 -622.
- Fry GF (1977) Analysis of prehistoric coprolites from Utah. University of Utah Anthropological Papers 97.
- Felso B, Rozsa L (2006) Reduced taxonomic richness of lice (Insecta : Phthiraptera) in diving birds. *Journal of Parasitology* 92,4, 867-869. Ferris GF (1951) The sucking lice. San Francisco: Pacific Coast Ent.
- Soc., Mem. 1. 320 p.
 Gao K-Q, Ren D (2006) Radiometric Dating of Ignimbrite from Inner Mongolia Provides no Indication of a Post-Middle Jurassic Age for the Daohugou Beds, Acta Geologica Sinica 80, 1, 42-45.
- Gaston KJ, Blackburn TM (1996a) Conservation implications of geographic range size-body size relationships. *Conserv. Biol.* 10, 638–646.

Gaston KJ, Blackburn TM (1996b) Range size–body size relationships: evidence of scale dependence. *Oikos* 75, 479–485.

Godfray HCJ (1994) Parasitoids: Behavioral and Evolutionary Ecology. Princeton University Press, Princeton, NJ, 473pp.

- Grimaldi D, Engel MS (2005) Evolution of the Insects. Cambidge University Press, 755pp.
- Grimaldi D, Engel MS (2006) Fossil Liposcelididae and the lice ages (Insecta: Psocodea). *Proceedings of the Royal Society B- Biological Sciences* 273 (1586), 625-633.
- Hafner MS, Nadler SA (1988) Phylogenetic trees support the coevolution of parasites and their hosts. *Nature* 332, 258–259.
- Hastriter MW, Frafjord K, Whiting MF (2004) A collection of Norwegian fleas (Siphonaptera) north of the Arctic Circle. *Proceedings of the Entomological Society of Washington* 106, 4, 877-883.
- Hawlena H, Abramsky Z, Krasnov BR (2005) Age.-biased parasitism and density-dependent distribution of fleas (Siphonaptera) on a desert rodent. *Oecologia* 146, 2, 200-208.
- Held JL, Bernstein RM. (1989) Hair casts of pseudonits acquired following psychological trauma. *Cutis* 43, 380-381.
- Horne P (1979) Head lice from an Aluetian mummy. *Paleopathology Newsletter* 25, 7-8.
- Humphries DA (1968) The host-finding behaviour of the hen flea, Ceratophyllus gallinae (Schrank) (Siphonaptera), *Parasitology* 59, 403–414.
- Chen W, Ji Q, Liu D, Zhang Y, Song B, Liu X (2004) Isotope geochronology of the fossil-bearing beds in the Daohugou area, Ningcheng, Inner Mongolia. *Geological Bulletin of China* 23, 12, 1165-1169.
- loff IG (1941) Ecology of Fleas in Relevance to Their Medical Importance. Pyatygorsk, USSR: Pyatygorsk Publishers (in Russian).
- James PJ (1999) Do sheep regulate the size of their mallophagan louse populations? *International Journal for Parasitology* 29, 6, 869-875.
- Johnson KP, Williams BL, Drown DM, Adams RJ, Clayton DH (2002) The population genetics of host specificity: genetic differentiation in dove lice (Insecta : Phthiraptera). *Molecular Ecology* 11, 1, 25-38.
- Johnson KP, Yoshizawa K & Smith VS (2004) Multiple origins of parasitism in lice. *Proceedings of the Royal Society B- Biological Sciences* 271 (1550), 1771-1776.
- Johnson KP, Bush SE, Clayton DH (2005) Correlated evolution of host and parasite body size: Tests of Harrison's rule using birds and lice. *Evolution* 59, 8, 1744-1753.
- Kenward H (1999) Pubic lice (Pthirus pubis L.) were present in Roman and medieval Britain. *Antiquity* 73, 282, 911-915.
- Khokhlova IS, Krasnov BR, Kam M, Burdelova NI, Degen AA (2002) Energy cost of ectoparasitism: the flea Xenopsylla ramesis on the desert gerbil Gerbillus dasyurus. *Journal of Zoology* 258, 349-354.
- Khokhlova IS, Spinu M, Krasnov BR, Degen AA (2004) Immune response to fleas in a wild desert rodent: effect of parasite species, parasite burden, sex of host and host parasitological experience. *Journal of Experimental Biology* 207, 2725-2733.
- Kim KC (1975) Ecological and morphological adaption of the sucking lice (Anoplura: Echinophthiriidae) on the northern fur seal. Rapp. P.v. Réun. Cons. Int. Explor. Mer. 169, 504-515.
- Kim KC, Emerson KC (1974) Latagophthirus rauschi, new genus and new species (Anoplura: Echinophthiriidae) from the river otter (Carnivora: Mustelidae). *Journal of Medical Entomology* 11, 4, 442-446.
- Klass K-D, Zompro O, Kristensen NP, Adis J (2002) Mantophasmatodea: A New Insect Order with Extant Members in the Afrotropics. *Science* 296, 1456-1459.

- Krasnov BR, Burdelova NV, Khokhlova IS, Shenbrot GI, Degen A (2005a) Larval interspecific competition in two flea species parasitic on the same rodent host. Ecological Entomology 30, 2, 146–155.
- Krasnov BR, Mouillot D, Shenbrot GI, Khokhlova IS, Poulin R (2004a) Geographical variation in host specificity of fleas (Siphonaptera) parasitic on small mammals: the influence of phylogeny and local environmental conditions. *Ecography* 27, 6, 787-797.
- Krasnov BR, Mouillot D, Khokhlova IS, Shenbrot GI, Poulin R (2005b) Covariance in species diversity and facilitation among non-interactive parasite taxa: all against the host. Part 4. *Parasitology* 131, 557-568.
- Krasnov BR. Khokhlova IS, Arakelyan MS, Degen AA (2005c) Is a starving host tastier? Reproduction in fleas parasitizing food-limited rodents. *Functional Ecology* 19, 625–631.
- Krasnov BR, Khokhlova IS, Burdelova NV, Mirzoyan NS, Degen AA (2004b) Fitness consequences of host selection in ectoparasites: testing reproductive patterns predicted by isodar theory in fleas parasitizing rodents. *Journal of Animal Ecology* 73, 5, 815-820.
- Krasnov BR, Khokhlova IS, Fielden LJ, Burdelova NI (2002a) Time of survival under starvation in two flea species (Siphonaptera : Pulicidae) at different air temperatures and relative humidities. *Journal of Vector Ecology* 27, 1, 70-81.
- Krasnov BR, Burdelova NV, Shenbrot GI., Khokholova IS (2002b) Annual cycles of four flea species in the central Negev desert. *Medical and Veterinary Entomology* 16, 3, 266-276.
- Krasnov BR, Morand S, Mouillot D, Shenbrot GI, Khokhlova IS, Poulin R (2006) Resource predictability and host specificity in fleas: the effect of host body mass. Part 1. *Parasitology* 133, 81-88
- Krasnov BR, Poulin R, Shenbrot GI, Mouillot D, Khokhlova IS (2004c) Ectoparasitic 'jacks-of-all-trades': relationship between abundance and host specificity in fleas (Siphonaptera) parasitic on small mammals, *Am. Nat.* 164, 506–516.
- Krasnov BR, Morand S, Hawlena H, Khokhlova IS, Shenbrot GI (2005d) Sex-biased parasitism, seasonality and sexual size dimorphism in desert rodents. *Oecologia* 146, 2, 209-217.
- Krasnov BR., Poulin R., Shenbrot GI, Mouillot D, Khokhlova IS (2005e) Host specificity and geographic range in haematophagous ectoparasites. *Oikos* 108, 3, 449-456.
- Krasnov BR, Shenbrot GI, Khokhlova IS, Poulin R (2005f) Diversification of ectoparasite assemblages and climate: an example with fleas parasitic on small mammals. *Global Ecology and Biogeography* 14, 2, 167-175.
- Krasnov BR, Shenbrot GI (2002) Coevolutionary events in history of association of jerboas (Rodentia: Dipodidae) and their flea parasites. *Israel Journal of Zoology* 48, 331-350.
- Krasnov BR, Stanko M, Khokhlova IS, Miklisova D, Morand S, Shenbrot GI, Poulin R (2006a) Relationships between local and regional species richness in flea communities of small mammalian hosts: saturation and spatial scale. *Parasitology Research* 98, 5, 403-413.
- Krasnov BR, Stanko M, Morand S (2006b) Age-dependent flea (Siphonaptera) parasitism in rodents: A host's life history matters. *Journal of Parasitology* 92, 2, 242-248.
- Krasnov BR, Shenbrot GI, Khokhlova IS, Poulin R (2005g) Nested pattern in flea assemblages across the host's geographic range. *Ecography* 28, 4, 475-484.
- Krasnov BR, Stanko M, Miklisova D, Morand S (2006c) Host specificity, parasite community size and the relation between abundance and its variance. *Evolutionary Ecology* 20, 1, 75-91.
- Kumar P (2004) Antiquity of Phthiraptera: fossil evidence. *Journal of the Palaeontological Society of India*, 49, 159–168.
- Kumar P, Kumar P (1999) Insect remains from Upper Triassic sediments of Satpura Basin, India. *Current Science*, 76, 1539–1541.

- Kumar P, Kumar P (2001) Phthirapteran insect and larval Acanthocephala from the Late Triassic sediments of the Satpura basin, India. *Journal of the Palaeontological Society of India*, 46, 141–146.
- Kuris AM, Blaunstein AR, Aho JJ (1980) Hosts as islands. *Am. Nat.* 116, 570–586.
- Labandeira C (2002) Paleobiology of predators, parasitoids, and parasites: death and accommodation in the fossil record of continental invertebrates. In: Kowalevski, M., Kelley, PH (eds). The fossil record of predation. *Paleoontological Society papers* 8, 211-249.
- Lawrence W, Foil LD (2002) The effect of diet upon pupal development and cocoon formation by the cat flea (Siphonaptera: Pulicidae). *Journal of Vector Ecology*, 27, 39-43.
- Lewis RE, Lewis JH (1985). Notes on the geographical distribution and host preferences in the order Siphonaptera. *Journal of Medical Entomology* 22, 2, 134–152.
- Linn ML, Gardner J, Warrilow D, Darnell GA, McMahon CR, Field I, Hyatt AD, Slade RW, Suhrbier A (2001) Arbovirus of marine mammals: a new alphavirus isolated from the elephant seal louse, Lepidophthirus macrorhini. *Journal of Virology* 75, 9, 4103-4109.
- Liu Y, Liu Y, Li P, Zhang H, Zhang L, Li Y, Xia, H (2004) Daohugou biotabearing lithostratigraphic succession on the southeastern margin of the Ningcheng basin, Inner Mongolia, and its geochronology. *Geological Bulletin of China* 23, 12, 1180-1187.
- Lochmiller RL, Dabbert CB (1993) Immunocompetence, environmental stress, and the regulation of animal populations. *Trends in Comparative Biochemistry and Physiology* 1, 823–855.
- Lochmiller RL, Deerenberg C (2000) Trade-offs in the evolutionary immunology: just what is the cost of immunity. *Oikos* 88, 87–98.
- Lochmiller RL, Vestey MR., McMurray ST (1994) Temporal variation in humoral and cell-mediated immune response in a Sigmodon hispidus population. *Ecology* 75, 236–245.
- Lu L, Wu HY (2003) A cladistic and biogeographic analysis of Chinese Neopsylla Wagner (Siphonaptera: Ctenophthalmidae). *Invertebrate Systematics* 17, 607-615.
- Malyshev SI (1968) Genesis of the Hymenoptera and the Phases of their Evolution. Methuen, London 319pp.
- Marshall AG (1981) The Ecology of Ectoparasitic Insects. Academic Press, London
- McCoy KD (2003) Sympatric speciation in parasites what is sympatry? Trends in Parasitology 19, 9, 400-404.
- Medvedev SG (1990) Pecularities of the Evolution of fleas, parasites of Chiroptera. *Parazitologiya* 24, 6, 457-465.
- Mehlhorn B, Mehlhorn H, Plotz J (2002) Light and scanning electron microscopical study on Antarctophthirus ogmorhini lice from the Antarctic seal Leptonychotes weddelli. *Parasitology Research* 88, 7, 651-660.
- Morand S, Hafner MS, Page RDM, Reed DL (2000) Comparative body size relationships in pocket gophers and their chewing lice. *Biological Journal of the Linnean Society* 70, 2, 239-249.
- Moyer BR, Drown DM, Clayton DH (2002) Low humidity reduces ectoparasite pressure: implications for host life history evolution. *Oikos* 97, 2, 223-228.
- Mumcuoglu KY, Zias J, Tarshis M, Lavi M, Stiebel GD (2003) Body louse remains found in textiles excavated at Masada, Israel. *Journal of Medical Entomology* 40, 4, 585-587.
- Mouillot D, Krasnov BR, Shenbrot GI, Gaston KJ, Poulin R (2006) Conservatism of host specificity in parasites. *Ecography* 29, 4, 596-602.
- Murrell A, Barker SC (2005) Multiple origins of parasitism in lice: phylogenetic analysis of SSU rDNA indicates that the Phthiraptera and Psocoptera are not monophyletic. *Parasitology Research* 97, 4, 274-280.

- Nelson RJ, Demas GE (1996) Seasonal changes in immune function. *Quarterly Review of Biology* 71, 511–548.
- Noble ER, Noble GA (1976) Parasitology: The Biology of Animal Parasites, Lea & Febiger, Philadelphia, PA.
- Olsen NJ, Kovacs WJ (1996) Gonadal steroids and immunity. Endocrine Rev. 17, 369 -384.
- Page RDM, Lee PLM, Becher SA, Griffiths R, Clayton DH (1998) A different tempo of mitochondrial DNA evolution in birds and their parasitic lice. *Molecular Phylogenetics and Evolution* 9, 2, 276-293.
- Page RDM, Cruickshank R, Johnson KP (2002) Louse (Insecta: Phthiraptera) mitochondrial 12S rRNA secondary structure is highly variable. *Insect Molecular Biology* 11, 4, 361-369.
- Paterson AM, Banks J (2001) Analytical approaches to measuring cospeciation of host and parasites: through a glass, darkly. *International Journal for Parasitology* 31, 9, 1012-1022.
- Patterson BD, Atmar W (1986) Nested subsets and the structure of insular mammalian faunas and archipelagos. *Biol. J. Linn. Soc.* 28, 65–82.
- Paterson AM, Wallis GP, Wallis LJ, Gray RD (2000) Seabird and louse coevolution: Complex histories revealed by 12S rRNA sequences and reconciliation analyses. *Systematic Biology* 49, 3, 383-399.
- Peñalver E, Grimaldi D (2005) Assemblages of mammalian hair and blood-feeding midges (Insecta: Diptera: Psychodidae: Phlebotominae) in Miocene amber. *Transactions: Earth Sciences* 96, 2, 177-195.
- Perlman SJ, Jaenike J (2001) Competitive interactions and persistence of two nematode species that parasitise Drosophila recens. Ecology Letters, 4, 577-584.
- Peacock AD (1916) The louse problem at the Western front. *Journal of the Royal Army Medical Corps* 27, 31-60.
- Perez JM, Palma RL (2001) A new species of Felicola (Phthiraptera : Trichodectidae) from the endangered Iberian lynx: another reason to ensure its survival. *Biodiversity and Conservation* 10, 6, 929-937.
- Ponomarenko AG (1976) The new insect from the Cretaceous of Transbaikalia a probable parasite of pterosaurien. *Paleontol. Zhurn.* 3, 102-106.
- Ponomarenko AG (1988) The origin of fleas: the evidence from fossil record. The Results and Perspectives of Further Research of Siphonaptera in Palearct from the Aspect of their Significance for Practice. Bratislava 6.6-11.6.1988: 3-7. SES near SAS, Bratislava and Department of Zoology, CU.
- Poulin R (1996) Sexual inequalities in helminth infections: a cost of being a male? *Amer. Nat.* 147, 287 -295.
- Poulin R, Valtonen ET (2001) Nested assemblages resulting from hostsize variation: the case of endoparasite communities in fish hosts. *Int. J. Parasitol.* 31, 194–204.
- Poulin R., Krasnov BR, Shenbrot GI, Mouillot D, Khokhlova IS (2006) Evolution of host specificity in fleas: Is it directional and irreversible? *International Journal for Parasitology* 36, 185-191.
- Råberg L, Grahn M, Hasselquist D, Svensson E (1999) On the adaptive significance of stress-induced immunosuppression. Proceedings of the Royal Society of London B 265, 1637–1641.
- Raoult D, Dutour O, Houhamdi L, Jankauskas R, Fournier PE, Ardagna Y, Drancourt M, Signoli M, Macia Y, Aboudharam R (2006) Evidence for louse-transmitted diseases in soldiers of Napoleon's Grand Army in Vilnius. *Journal of Infectious Diseases* 193, 1, 112-120.
- Rasnitsyn AP (1992) *Strashila incredibilis*, a new enigmatic mecopteroid insect with possible siphonapteran affinities from the Upper Jurassic of Siberia. *Psyche* 99, 4, 323-333.
- Rasnitsyn AP, Quicke DLJ (eds). 2002 History of insects. Kluwer, Dodrecht. 517pp.

- Rasnitsyn A.P, Zhang H (2004) Composition and age of the Daohugou hymenopteran (Insecta, Hymenoptera = Vespida) assemblage from Inner Mongolia, China. *Palaeontology* 47, 6, 1507.
- Rasnitsyn AP, Zherikhin VV (1999) First fossil chewing louse from the Lower Cretaceous of Baissa, Transbaikalia (Insecta, Pediculida = Phthiriaptera, [sic] Saurodectidae fam. n.). *Russian Entomological Journal* 8, 253–255.
- Reed DL & Hafner MS (2002) Phylogenetic analysis of bacterial communities associated with ectoparasitic chewing lice of pocket gophers: A culture-independent approach. *Microbial Ecology* 44, 1, 78-93.
- Reed DL, Hafner MS, Allen SK (2000) Mammalian hair diameter as a possible mechanism for host specialization in chewing lice. *Journal of Mammalogy* 81, 4, 999-1007.
- Reinhard KJ, Largent FB (1989) Diet and environment determined from analysis of prehistoric coprolites from an archeological site near Zape Chico, Durango, Mexico. *J. Paleopathol. Monograph* 1, 151-156.
- Ren D, Gai K, Guo Z, Tan J, Song Z (2002) Stratigraphic division of the Jurassic in the Daohugou area, Nengcheng, Inner Mongolia. *Geological Bulletin of China* 21, 8-9, 584-591.
- Rick FM, Rocha GC, Dittmar K, Coimbra CEA, Reinhard K, Bouchet F, Ferreira LF, Araujo A (2002) Crab louse infestation in pre-Columbian America. *Journal of Parasitology* 88, 6, 1266-1267.
- Riek EF (1970) Lower Cretaceous fleas. *Nature* (London) 227: 746-747.
 Riley WA, Johannsen OA (1938) Medical Entomology; a Survey of Insects and Allied Forms Which Affect the Health of Man and Animals. McGraw-Hill, New York. 483 pp.
- Robinson D, Prociv P, Barker SC (2003) Potential role of head lice, Pediculus humanus capitis, as vectors of Rickettsia prowazekii. *Parasitology Research* 90, 3, 209-211.
- Sarfati M, Krasnov BR, Ghazaryan L, Khokhlova IS, Fielden LJ, Degen AA (2005) Energy costs of blood digestion in a host-specific haematophagous parasite. *Journal of Experimental Biology* 208, 2489-2496.
- Sasaki T, Poudel SKS, Isawa H, Hayashi T, Seki N, Tomita T, Sawabe K, Kobayashi M (2006) First molecular evidence of Bartonella quintana in Pediculus humanus capitis (Phthiraptera: Pediculidae), collected from Nepalese children. *Journal of Medical Entomology* 43, 1, 110-112.
- Saxena VK (1988) Morphometric variation in Wild Population of Louse Polyplax stephensi and its Value in Taxonomy. *J.Com.Dis.* 20, 2, 155-158.
- Stanko M, Krasnov BR, Morand S (2006) Relationship between host abundance and parasite distribution: inferring regulating mechanisms from census data. *Journal of Animal Ecology* 75, 2, 575-583.
- Stireman J0 (2005) The evolution of generalization? Parasitoid flies and the perils of inferring host range evolution from phylogenies, *J. Evol. Biol.* 18, 325–336.
- Shan CZ (1990) A case of pubic louse (Pthirus pubis) on the eyelash of a child. *Journal of Parasitic Disease Control* 3, 1, 81.
- Sheldon BC, Verhulst S (1996) Ecological immunology: costly parasite defenses and trade offs in evolutionary ecology. *Trends in Ecology and Evolution* 11, 317–321.
- Schalk G, Forbes MR (1997). Male biases in parasitism of mammals: effects of study type, host age, and parasite taxon. *Oikos* 78, 67 -74.
- Schmid-Hempel P, Egert D. (2003) On the evolutionary ecology of specific immune defence. *Trends in Ecology and Evolution* 18, 27 -32.
- Sosnina EF, Davidov GC (1975). Lice infestation of Marmota caudata during the aktive period. *Parazitologia* 9, 2, 183-189. (in Russian)
- Sukhdeo MVK, Bansemir AD (1996) Critical resources that influence habitat selection decisions by gastrointestinal helminth parasites. *Int. J. Parasitol.* 26, 483 -498.

- Takano-Lee M, Edman JD, Mullens BA, Clark JM (2005) Transmission potential of the human head louse, Pediculus capitis (Anoplura : Pediculidae). International Journal of Dermatology 44, 10, 811-816.
- Traub R (1980) The zoogeography and evolution of some fleas, lice and mammals. Fleas. Proceedings of the International Conference on Fleas, Ashton Wold, Peterborough, UK, 21-25 June 1977 (ed. by R. Traub & H. Starke), pp. 93-172. A.A. Balkema, Rotterdam.
- Traub R (1985) Coevolution of fleas and mammals In: K.C. Kim, Editors, Coevolution of Parasitic Arthropods and Mammals, Wiley, New York, pp. 295–437.
- Vatschenok VS (1988) Fleas Vectors of Pathogens Causing Diseases in Humans and Animals. Nauka Publishing House, Leningrad (in Russian).
- Vaughan JA, Mead-Briggs AR (1970) Host-finding behaviour of the rabbit flea Spilopsyllus cuniculi with special reference to the significance of urine as an attractant, *Parasitology* 61, 397–409.
- Voigt E (1952) Ein Haareinschluß mit Phthirapteren Eiern im Bernstein. Mitteilungen aus dem Geologischen Staatsinstitutes in Hamburg, 21, 59–74.
- Waage JK (1979) The evolution of insect/vertebrate associations. *Biological journal of the Linnean Society* 12, 187-224.
- Wappler T, Smith VS, Dalgleish RC (2004) Scratching an ancient itch: an Eocene bird louse fossil. *Proceedings of the Royal Society of London B*, Suppl. 5, 271, 255–258.
- Whiteman NK, Parker PG (2005) Using parasites to infer host population history: a new rationale for parasite conservation. Part 2. *Animal Conservation* 8: 175-181

- Whiting MF (2002) Mecoptera is paraphyletic: multiple genes and phylogeny of Mecoptera and Siphonaptera. *Zoologica Scripta* 31, 1, 93-104.
- Whiting MF, Bradler S, Maxwell T (2003) Loss and recovery of wings in stick insects, *Nature* 421 (6920), 264-267.
- Wikel, S.K., ed. (1996) The Immunology of Host-ectoparasitic Arthropod Relationships. CAB International, Wallingford.
- Yakunin BM, Kunitskaya NT (1992) Experimental Interspecific Hybridization in fleas of the genus Nosopsyllus (Siphonaptera, Ceratophyllidae). *Parazitologyia* 26, 5, 418-423.
- Yoshizawa K, Johnson KP (2006) Morphology of male genitalia in lice and their relatives and phylogenetic implications. *Systematic Entomology* 31, 2, 350-361.
- Yoshizawa K, Johnson KP (2003) Phylogenetic position of Phthiraptera (Insecta : Paraneoptera) and elevated rate of evolution in mitochondrial 12S and 16S rDNA. *Molecular Phylogenetics and Evolution* 29, 1, 102-114.
- Zias J, Mumcuoglu KY (1991) Pre-pottery neolithic B head lice from Nahal Hemar Cave. *Atigot* 20, 167-168.

Finalized: December 19, 2008 Printed and disseminated: August 25, 2010 Free access: http://fossilinsects.net/lib.htm